Australian climate change policy – where to from here?

Tim Nelson* Level 22, 101 Miller Street North Sydney, NSW, 2060. April 2015

In 2007, both major Australian political parties announced support for a domestic emissions trading scheme (ETS) but bipartisan agreement evaporated in 2009. An ETS was established in 2011 but repealed in 2014. A lack of bipartisanship around long-term climate policy is unfortunate given climate science is indicating relatively significant cuts to emissions may be required to avoid 'dangerous climate change'. This article provides insights for future Australian climate change policy suggested by an analysis of electricity generation costs, international policy settings and Australian policy history. Effective policy cannot ignore how comparative generation costs affect incentives to replace existing assets, and how different policy instruments impact electricity prices. When these factors are considered, it is likely that both regulation and market-based policies will be required to reduce emissions at least cost given real-world political constraints. As a significant exporter of emitting fuels, Australia should also consider how to manage the economic risks of reduced international demand for such fuels in the absence of technological development that eliminates externality costs.

Keywords: climate-change; emissions trading; energy *JEL Codes:* D04, D47, Q40, Q41, Q48

1. Introduction

In late 2014, the Intergovernmental Panel on Climate Change (IPCC) released its Fifth Assessment Report summarising the near scientific consensus on aspects of climate change (IPCC, 2014). Globally, significant reductions in anthropogenic greenhouse gas (GHG) emissions are recommended to limit atmospheric concentrations to 450 ppm. The IPCC states that such an achievement would be *likely* to limit global warming to less than 2^oC above pre-industrial levels. This has important, but ambiguous implications for the Australian energy sector. Limiting emissions will require individual sovereign nations to cooperate, agree on appropriate individual national contributions to reduce emissions and invest in new forms of energy production. Such an outcome will be politically challenging as Australia's own difficulties on setting GHG policy exemplifies.

At the APEC summit in late 2014, China and the US agreed to non-legally binding reductions in emissions.¹ Such an agreement is likely to have important ramifications for Australia as China and the US are the two largest emitters in the world with annual GHG emissions of around 10 gigatonnes (Gt) and 5 Gt respectively from fossil fuel use and cement production (European Commission, 2013)². In December 2015, the United Nations Framework Convention on Climate Change (UNFCCC) Conference of the Parties (COP) will meet in Paris. The

^{*} Tim Nelson is Head of Economic Policy at AGL Energy Ltd and an Adjunct Associate Professor at Griffith University. Opinions in this article are those of the author and not necessarily those of Griffith or AGL. Author's declaration is provided in Section 7. Correspondence to tanelson@agl.com.au

¹ China committed to cap its GHG emissions by 2030 and to increase the share of non-fossil energy sources to 20% by 2030. The US agreed to reduce GHG emissions by 26 to 28% below 2005 levels by 2025 (ABC, 2014).

² Collectively, these nations emit 42% of global emissions associated with fossil fuel consumption and major industrial processes (EPA, 2014). To contrast, Australian annual GHG emissions are approximately 0.5 Gt and comprise 2% of global emissions (Department of Environment, 2014).

China/US agreement may spur further global negotiations around an agreement to limit GHG emissions. Irrespective of whether such negotiations produce an outcome that would require sovereign nations to constrain their emissions, it would seem important based on good risk management that Australian climate change policy adequately address the economic risks associated with global policies beyond Australia's influence.

Australia currently has two primary climate change policy mechanisms. The first is a 'Direct Action' policy which involves the Commonwealth Government operating a reverse auction process to allocate \$2.5 billion to fund emission reduction projects. The policy incorporates 'baselines' for individual emitting facilities operating within Australia although it is unclear (at the time of writing) specifically how the baselines will be established. The second policy is the 20% Renewable Energy Target (RET) which requires electricity retailers to fund small-scale solar PV systems and increase the proportion of large-scale renewables in the overall electricity mix. Much of the focus in relation to Australian emissions is on the domestic electricity sector. While this sector is of central importance, Australia's policy initiatives should also be focused on the strategic importance of our resources - primarily coal, gas and uranium. BREE (2012a, p. 1) estimates that Australia has 33%, 10% and 2% respectively of the world's uranium, coal and gas resources. In the year to November 2014, 26% of Australia's export revenues from goods were sourced from the sale of coal and other mineral fuels (ABS, 2014). This is likely to rise as the \$60 billion CSG to LNG industry commences production in 2015/16 in Queensland. Given the strategic importance of coal, uranium and gas exports for the Australian economy, greater consideration of appropriate policy mechanisms for these resource industries would appear sensible.

This article assesses potential implications for an Australian 'GHG budget' and provides climate policy insights based upon lessons learned through recent Australian and international experience. Underpinning this assessment is a simple proposition that Australian climate change policy should have the following objectives: a progressive decarbonising of the Australian economy at a rate necessary for Australia to meet its international obligations; and in a manner that seeks to prevent any unnecessary stranding of Australian energy exports. The article is structured as follows: Section 2 provides a summary of climate science and its implications for Australian GHG emissions; a brief overview of Australian and international climate change policy is discussed in Section 3; the lessons learned through these policy experiences and subsequent insights for Australian policy reform are proposed in Section 4; with concluding remarks provided in Section 5.

2. Implications of climate science for Australian emissions of GHG

In 1850, annual anthropogenic global carbon dioxide emissions were estimated to be 2 Gt (IPCC, 2014). Since that time there has been a steady growth in emissions associated with global industrialisation. In 2013, global carbon dioxide emissions were approximately 37 Gt. Including other GHG, global anthropogenic emissions are around 50 Gt each year. This increase in emissions has resulted in a significant rise in the concentration of GHG emissions in the atmosphere from approximately 280 parts per million (ppm) in 1850 to nearly 400 ppm today – the highest level in at least 800,000 years. The IPCC has stated that this is, '*..extremely likely to have been the dominant cause of the observed warming since the mid-20th century*' (IPCC, 2014, p. 5). Between the late-1800s and today, average combined land and ocean surface temperatures increased by 0.85^oC. To summarise, the IPCC (2014, p.3) observes: '*human influence on the climate system is clear*'.

The IPCC has estimated that in the absence of GHG mitigation policies, by 2100 global mean surface temperatures are likely to be between 2.5°C and 7.8°C greater than pre-industrial levels. To limit temperature increases to less than 2°C, it is likely that concentrations of GHG in the atmosphere need to be limited to 450 ppm or lower. Such a limit would require reductions in global anthropogenic emissions of between 40% and 70% by 2050 and complete decarbonisation of the world economy by 2100. It is difficult to envisage how a global limitation on GHG emissions would be distributed among sovereign nations. There are many ways in which emission reduction obligations could be calculated (historical emissions, population, GDP and other variables). A range of methodologies and associated 'carbon budgets' (the total GHG emissions permitted between 2015 and 2050) is presented in Figure 1. The scenarios presented were developed by The Climate Institute and utilise well-understood distribution frameworks such as 'contraction and convergence'. Further information on these scenarios can be sourced from TCI (2014) but for the purposes of this article, it is important to note that even under even the most 'generous' of distribution methods, Australian emissions between 2015 and 2050 would need to be capped at around 10 Gt.

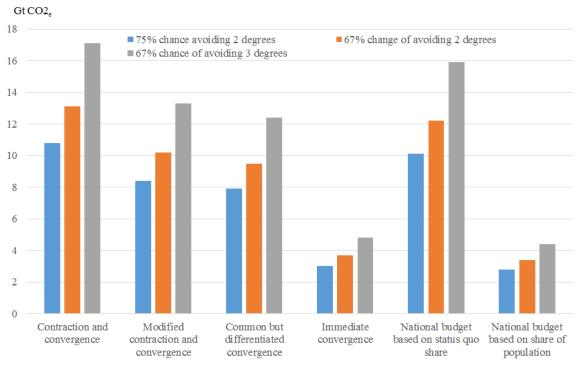


Figure 1: Australian carbon budgets under different distributional scenarios

Based upon Australia's 2013/14 emissions of 542.6 million tonnes (Mt), a 10 Gt carbon budget as presented in Figure 1 would be depleted by around 2033. If the budget was exhausted more gradually but at a fixed reduction rate, Australia would be required to reduce its emissions by 4% per annum to 2050. Achieving such a reduction is unlikely under so-called 'business-as-usual' activities. To understand why, it is useful to examine the past two years – Australia's GHG emissions have fallen by around 1% per annum despite emissions in the electricity sector contracting by *ca*.20 Mt or 10% (Department of Environment, 2014).

Source: TCI (2014, p.15).

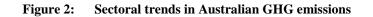
Australia's sectoral emissions are presented in Table 1. The electricity sector comprises around one-third of Australia's emissions with other stationary energy and transport comprising another third. Electricity sector emissions have fallen by nearly 10% from 2003/04 levels as a result of falling electricity demand and changes in the plant mix. On the other hand, non-electricity stationary energy and transport emissions have increased significantly, mostly due to the substantial growth in the resources sector.

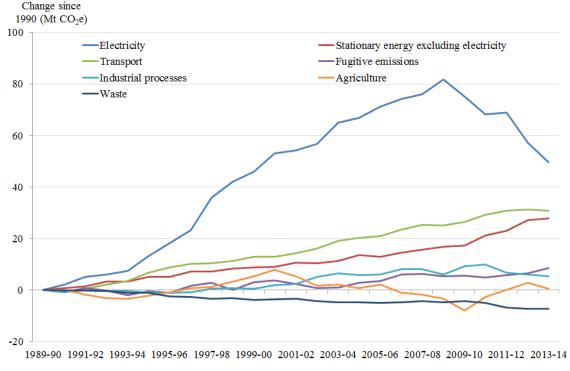
Sector	Emissions (Mt)	% of Australian total	% change since 2003/04
Electricity	179.4	33.1	-7.8
Non-elec stationary energy	93.1	17.2	21.4
Transport	92.1	17.0	14.8
Fugitive emissions	45.2	8.3	20.2
Industrial processes	31.7	5.8	-3.1
Agriculture	87.9	16.2	-1.8
Waste	13.2	2.4	-17.5

Table 1: Sectoral emissions in Australia

Source: Department of Environment (2014)

A longer-term trend of sectoral emissions is presented in Figure 2. Interestingly, the decline in electricity sector emissions is relatively recent with quite rapid growth in emissions occurring from 1990 to 2007. Emission reductions since 2007 partially reflect the availability of substitutes for existing relatively high emitting power generation sources and the use of government policies to encourage their deployment. A gas-fired combined cycle gas turbine (CCGT) produces between one-third to one-half of the emissions of existing conventional coal-fired power stations. Renewable generation such as large-scale wind and solar or small-scale solar produce zero GHG emissions.





Source: Department of Environment (2014)

The 10 Gt carbon budget identified earlier in this Section would require emissions to be approximately 45% lower by 2030. This is similar to the target modelled by Adams, Parmenter & Verikios (2014). Their study provides useful insights into the economics of reducing emissions within Australia based upon the application of a 'global' emissions trading scheme. They find that application of a global GHG permit price results in half of all required Australian GHG abatement occurring outside Australia. This has important implications for policy which are discussed in Sections 3 and 4. The modelling also shows the reduction in GDP associated with a 40% reduction in emissions by 2030 is 1.1% relative to a 'business-as-usual' scenario. However, the impacts on specific sectors are wildly divergent. For example, electricity generation from gas increases by around 16% while coal mining output falls by around 13%.

3. Brief overview of climate change policies of sovereign nations

Achieving global emission reductions identified as necessary by the IPCC is expected to be politically challenging. In 2010, 81% of primary energy demand and 67% of electricity production was sourced from GHG emitting energy sources - primarily coal, gas and oil (IEA, 2014). Eliminating emissions from energy production and consumption will require effective economic incentives to substitute towards lower emitting fuels or deployment of technologies that eliminate GHG emissions. The IPCC (2014) found that not deploying Carbon Capture & Storage (CCS) technologies would increase the cost of GHG mitigation to achieve a 450 ppm goal by 138% between 2015 and 2100. Despite this finding by the IPCC, much of the policy framework globally is aimed at incentivising renewable energy rather than ultra-low and/or 'zero-emission'³ energy resources. REN21 (2014, p. 77) estimates that there are 144 countries with renewable energy targets in place.

3.1 Australian climate change policy

Australian climate change policy to date has been erratic and unfocused on any particular public policy objective. Since 2010, emissions trading and premium feed-in tariffs (FiT) have been introduced and abandoned while an expanded 20% Renewable Energy Target has been introduced and subsequently split into a Small Scale Renewable Energy Scheme (SRES) and Large Scale Renewable Energy Target (LRET). At the time of writing, there is material policy uncertainty in relation to the LRET with the Commonwealth Government supporting a reduction of the fixed 41 TWh target to a 'real 20%' target by 2020. There is no 'cap and trade' price mechanism in place for internalising GHG emission externalities and no GHG emissions performance standards in place for new power station developments. However, a Direct Action policy is being introduced which incorporates an auction process to allocate \$2.5 billion for emission reduction projects and a yet to be developed baseline setting process for major emitting facilities.

3.2 European Union (EU) climate change policy

The EU has committed to a 20% reduction in emissions compared to 1990 levels by 2020, at least 40% by 2030 and 80-95% by 2050. The policy mechanisms in place to achieve this mitigation target include: the EU Emissions Trading Scheme (ETS); regulations to reduce the emissions intensities of vehicles; various national measures to encourage large scale renewables; carbon capture and storage including market based schemes; reverse auctions and feed-in tariffs. The EU ETS was initiated in 2005 and is now in its third phase. It covers 45% of the EU's GHG emissions and places a cap on 11,000 large emitting industrial facilities such as power generators. These facilities are able to trade permits purchased from the EU – functionality that has

³ For the purposes of this article, all renewable and carbon capture and storage technologies are referred to as 'zero emission' despite having small lifecycle emissions.

established an European Emissions Allowance (EUA) spot price and associated derivative financial markets. The cap under the scheme is 21% lower in 2020 than in 2005.

3.3 China's climate change policy

China's 12th Five Year Plan outlines a series of commitments including a 16% reduction in energy intensity (energy consumption per unit of GDP); increasing non-fossil energy to 11.4% of total energy use; and a 17% reduction in carbon intensity (carbon emissions per unit of GDP). The policy framework underpinning these commitments reflects that *'climate policy goes hand-in-hand with other Chinese policy objectives, in particular reducing local air pollution'* (Jotzo and Loschel, 2014, p. 3). In relation to renewable energy, China has policies in place to incentivise significant new additions of capacity, viz. 18 GW of wind and 35GW of solar, including 20 GW of distributed solar PV (REN21, 2014, p. 76). Of particular note is the development of seven regional pilot emissions trading schemes (ETS) covering 260 million people. The Chinese Government has also announced that a national ETS will be implemented before 2020. Jotzo and Loschel (2014, p.4) state that this is a significant development as, *'until recently, the Chinese climate policy repertoire consisted almost exclusively of regulatory interventions, as well as state-directed investment'*.

3.4 North American climate change policy

In the US, regulatory efforts to limit GHG emissions have occurred at both the national and state level but largely do not involve the use of emissions trading. Many states have introduced renewable energy portfolio standards (see Sioshansi, 2014). Both the Federal and US State Governments have introduced tax credits and other financial incentives for renewable energy technologies. These have driven significant uptake of renewables.

The Federal Government has established a *Climate Action Plan* underpinned by the *Clean Air Act.* The US Environmental Protection Agency (EPA) has established a pair of rules under the legislation. The first rule is aimed at limiting GHG emissions from new electricity generation facilities. New performance standards establish separate GHG limits on new coal and gas generators. Coal plants will be required to meet a 12-month rolling average of 0.5 tonnes per MWh. Gas-fired generation facilities will be required to meet a limit of between 0.45-0.5 tonnes per MWh depending upon their technical characteristics (Mettler-LaFeir and Paul, 2014). In effect, such limits will prevent the construction of conventional coal-fired power stations which operate with best practice emissions intensities of closer to 0.7 tonnes per MWh (BREEb, 2012). However, new natural gas-fired facilities will readily comply with the obligation.

The second rule is outlined in the EPA's publication *Carbon Pollution Emission Guidelines for Existing Stationary Sources: Electric Utility Generating Units* which establishes state specific GHG emission goals. Individual states are able to meet their own goals using a range of measures and have until 2016 (with the possibility of a two year extension) of developing a viable plan. Based upon an assessment of these new regulations, Mettler-LaFeir and Paul (2014, p.21) state: 'The result, given the inherent constraints on nuclear and renewables and EPA constraints on coal, is that all paths lead to natural gas.' Since 2000, US electricity generation sourced from coal has declined from 52% to 41% and is projected by the EPA to fall to 30% by 2030.

In Canada, measures have been introduced through the *Reduction of Carbon Dioxide Emissions* from *Coal-Fired Generation of Electricity Regulations* to force the retirement of power stations that are greater than 50 years old or require their retrofitting with CCS technology that achieves an emissions profile of around 0.4 tonnes per MWh - equivalent to a CCGT (Global CCS

Institute, 2014, p. 73). The new rule is to apply from 1 July 2015 although temporary exemptions are available for plants that actively commence deployment of CCS technologies of some type.

4. Insights relevant for Australian climate change policy

The two major issues requiring resolution in Australia relate to long and short-term policy objectives for domestic GHG emission reductions, and whether a North American style 'regulatory' approach is preferential to a European style 'market-based approach'. Furthermore, as noted earlier in this article, Australia would be well placed to consider these issues not just as a 'direct emitter' of GHG emissions, but also, as a significant exporter of emitting fuels.

It is probable that recent US climate change policy developments have been partially facilitated by new opportunities for reducing emissions - significant volumes of unconventional gas developed through new innovative horizontal drilling and other new technologies. Between 2003 and 2013, proven reserves of natural gas in the US almost doubled from 5.4 trillion cubic metres to 9.3 trillion cubic metres (BP, 2014, p. 20). The wholesale price of gas in the US (Henry Hub) has fallen by two thirds since 2008. Accordingly, the regulatory standards introduced by the US Federal Government reflect the increased use of gas-fired generation (at the expense of coal) which was already well underway due to the relative economics of the fuels. Analysis shows that 15% of the existing coal-fired generation fleet has either been retired or is slated for retirement in the near future (Fleischman et al, 2014). However, irrespective of their causal origin, regulatory standards (as opposed to international market based measures) ensure that the abatement of GHG objective is delivered through domestic economic activity.

As a contrast to the current regulatory approach adopted by the US, CGE modelling aids our understanding of the economic outcomes associated with emissions trading policies with international linkages (such as the EU ETS). Adams et al (2014) outline a series of key insights based upon their CGE modelling of emissions trading within Australia. Importantly, they find that the application of global carbon pricing would see only half of the GHG abatement achieved being sourced from within Australia. This can be viewed in two distinct ways: international abatement is cheaper and therefore a sensible way in which to minimise costs to Australia; or decarbonisation of Australia's economy is 'deferred' thus exposing Australia to greater structural shocks in the future should deeper cuts be subsequently required.

This has important policy implications. If the goal of Australian policy makers is to reduce emissions at least cost, then relatively inexpensive international abatement should be facilitated. However, inclusion of international abatement has the effect of delaying structural reform of the Australian economy, and, does little to address the strategic risks to Australia's exports of coal and gas.

In the 2000s, there was very little policy discussion about how emissions would be reduced if electricity demand did not increase - necessitating the structural substitution of existing highemitting coal capacity with new low-emission generation. In the previous two decades to 2009, Australian electricity demand grew consistently. With this as a backdrop, emissions trading schemes were often assessed by the 'carbon price' required to effect the substitution of existing coal-fired generation with new gas-fired power plants (see Nelson et al, 2010 as an example). Figure 3 shows that the carbon price required to effect this substitution is relatively low in a hypothetical electricity market with three technologies and historical gas and coal pricing. New CCGT plant (dotted line) is a more economic investment than new coal (dashed line) at a carbon price of around \$15/tonne. Based upon a 'pass-through' rate of the emissions intensity of average Australian electricity supply⁴, such substitution would result in wholesale electricity prices increasing by around \$12/MWh – approximately a 3% increase on a residential electricity bill.

⁴ See Nelson, Kelley and Orton, 2012 for an explanation of pass-through economics.

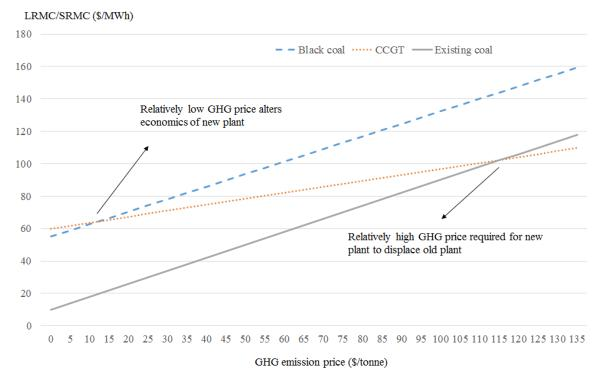


Figure 3: Carbon pricing and LRMC in a hypothetical two fuel system

Source: Calculations produced using costs and emissions estimated by Simshauser and Ariyaratnam (2014) and BREE (2012b).

Since 2009 however, electricity demand has fallen by around 5%⁵. There is a significant gap between the Long-Run Marginal Cost (LRMC) of new generation technologies and the Short-Run Marginal Cost (SRMC) of existing generators where the very dominant capital costs of existing plant have long been sunk. In Figure 3, the carbon price required to effect the substitution of existing coal (grey line) with new CCGT (dotted line) is now estimated to be around \$110/tonne (given gas prices at the time of writing). Such a carbon price is more than four times higher than the previous Australian fixed carbon price of around \$25/tonne and would result in electricity price uplifts of approximately \$90/MWh or an increase of 30% on a residential bill.

In a growing demand environment, regulatory and market-based climate policies could both ignore this structural LRMC/SRMC cost gap phenomenon, at least temporarily. It was implicitly assumed that new lower-emitting infrastructure would be installed to meet growing demand and to replace the orderly retirement of high emitting end-of-life assets. However, not only has demand declined, but 'beyond design life' asset operators have in many cases been reluctant to decommission plant, instead preferring to continue operations or mothball generators. Nelson, Reid and McNeill (2014) discuss possible barriers to exit and find that it is likely that the effects of policy uncertainty, readily identified as having created sub-optimal new capital stock investment and as summarised in Nelson et al (2012), is no doubt also creating sub-optimal decision-making in relation to capital stock retirement.

Australia may wish to consider ways to incentivise the closure of existing power stations if *either* a regulatory standard for new power stations is adopted (as in the US), or a market-based approach (such as the baseline and credit approach of Direct Action or the EU ETS) is utilised. Nelson, Reid and McNeill (2014) outline three basic approaches for such policy: government funding; a market-based mechanism; or direct regulation. This is not without precedent as noted in the previous section of this article. Canada has instituted policies directly aimed at overcoming

⁵ See Saddler, 2013 for a good explanation of the drivers of this demand decline.

barriers to exit of older high-emitting power assets by forcing exit at 50 years with the incidence of stranding costs incurred by shareholders (as distinct from consumers or taxpayers). A regulatory framework could be developed that allows older power stations to be progressively closed (and replaced with a lower emitting capital stock) or retrofitted with carbon capture and storage (CCS). Such a policy, if sufficiently telegraphed to investors, could be complementary to both a regulatory approach (as in the US) and a market-based approach (as in the EU ETS or the current baseline and credit Direct Action Australian policy). Closure regulation has the effect of eliminating the option value associated with mothballing and site remediation (which in the Australian context could be argued to be preventing the transition to a lower-emitting capital stock).⁶ However, such policy would need to be suitably designed to ensure that security of supply is not put at risk by excessive closure relative to the capability of capital and product markets (not to mention State Planning Authority constraints) to deliver requisite replacement low-emitting capacity.

Australia would need to consider the contrast between domestic gas supply/demand dynamics and those in the US. Australia has seen a similar 'gas revolution' as the US but the domestic outcomes could not be more different. In the US, gas prices have fallen by around two-thirds due to restrictions on increased gas supplies being exported as LNG. In Australia, gas prices increased sharply due to large increases in east-coast demand associated with the development of export LNG facilities. These issues are well documented in Simshauser & Nelson (2015a, 2015b) and in Grafton & Lambie (2014). The opportunities for Australia to introduce either a market-based or regulatory approach designed to incentivise the deployment of new CCGT (as is happening in the US) to displace new coal investment will be hampered by cost. Currently high gas prices will cause higher electricity prices.

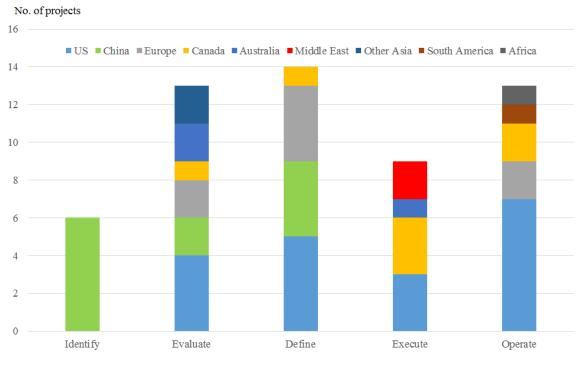
The other major policy issue requiring resolution in Australia is the future of the legislated Large-Scale Renewable Energy Target (LRET). Globally, such a policy is well founded with 144 countries having support mechanisms for renewables of some type. Much of the public discussion in Australia has been based on the level of the target in 2020 – specifically, whether the target should be a fixed 41 TWh or a floating 20% target. Such discussion ignores three fundamental policy questions. (1) will investment be forthcoming at any level given barriers to exit for incumbent plant? (2) is a mandated RET (high capital cost technology) compatible with the east-coast National Electricity Market's energy-only design (covering marginal running costs - see Nelson, Reid and McNeill 2014)? And (3) should the LRET be expanded to include all ultra-low emission technologies?

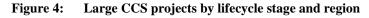
Regarding the third question, it could be argued that given the LRET is currently under debate and review, it is in Australia's strategic interests to expand the policy to include projects utilising coal and gas that achieve negligible emissions. As a major exporter of coal and gas, Australia's export revenues could be significantly curtailed if new CCS technology is not cost-effectively developed within a '450 ppm' decarbonised world. As Australia currently derives 26% of its export goods revenues from coal and other mineral fuels, the nation is vulnerable to any technological change which results in the global substitution of existing fuels for electricity and energy production. Importantly, CCS-technologies would not be given a 'free-ride' but would be required to compete with renewable sources to achieve the overarching policy objective required

⁶ To be clear, we have not considered the specifics of closure policy in detail. Modelling would need to be undertaken to develop an understanding of how local communities would be impacted through closure policies (i.e. employment and economic growth). Furthermore, closure may adversely impact wholesale electricity prices if plant exit materially exceeds (renewable) plant entry. However, if new investment is to be forthcoming in low-emission generation capacity, markets must produce outcomes consistent with investor expectations across the energy market commodity cycle.

to meet a 10 Gt carbon budget: the development and deployment of energy production technologies that produce zero emissions.

Figure 4 shows the number of large-scale CCS projects at various lifecycle stages. There are 13 projects operating in the US, Europe, Canada, South America and Africa. For a country with significant fossil fuel reserves and economic export exposure to reduced international demand for coal and gas, it is puzzling that Australia has only one CCS project being executed at the time of writing (Global CCS Institute, 2014).⁷ As one of the largest energy exporters in the world, with most energy revenue coming from fossil fuels, the development of CCS technology is likely to be in Australia's strategic interests.





As identified in Section 2, achievement of 450 ppm as a global climate change policy goal requires the decarbonisation of energy supplies in the long-term. In such an environment, coal and gas will directly compete with renewable technologies such as solar and wind and existing zero emission technologies such as nuclear. Australian policy should explicitly recognise this.⁸ Furthermore, based upon current technological assessments, it is likely that CCS will be required for some industrial processes irrespective of whether or not it is successfully used in the electricity generation sector. The European Union (2014) on its climate change website for example, has stated, '*As theoretical limits of efficiency are being reached and process-related*

Source: Global CCS Institute (2014, p. 41)

⁷ Australian policy support for CCS technologies has been almost as erratic as climate change policy generally. The Low-Emissions Technology Demonstration Fund (LETDF), Carbon Capture and Storage Institute and other policy mechanisms led to the development of innovative projects such as the ZeroGen facility in Queensland in the 2000s. However, as governments withdrew support for such projects, private-sector co-investors also withdrew funding leading to project collapse in many cases. ⁸ Such recognition would be well founded – as noted earlier, the IPCC has stated that decarbonisation without CCS technology may result in 138% higher global mitigation costs (IPCC, 2014).

emissions are unavoidable in some sectors, CCS may be the only option available to reduce direct emissions from industrial processes on the scale needed in the longer term.'

Based upon current technology estimates, it is unlikely that retrofitting CCS to existing coal and gas-fired power stations would be economic relative to the deployment of renewables or other low emission new thermal plant (BREE, 2012b). That said, retrofitting should be allowed to compete with new projects should a closure rule be introduced. This would be consistent with policy introduced in Canada. This article does not contend that CCS is preferable to other low emission technologies, but policy should allow for the equitable competition of all technologies that deliver the same public policy objective – the installation of energy production facilities that produce little or no GHG emissions.

There is precedent for considering the expansion of renewable policy to include ultra-low emission sources of energy. In 2007, the incumbent Commonwealth Government proposed to expand the existing Mandatory Renewable Energy Target (MRET) to 30 TWh and include ultra-low emission sources (such as CCS) to compete with already eligible renewable energy sources. At the time, the Renewable Energy Generators of Australia (REGA), the peak renewable energy industry body, tentatively supported the proposal and stated, '*You need to get investment into the areas where the best resources are available*' (ABC, 2007). The policy was not adopted by the subsequent Commonwealth Government with the expanded 41 TWh renewable target instituted instead.

5. Concluding remarks

It is not the purpose of this article to analyse whether a market-based mechanism is a superior policy approach to direct regulation. Different countries have pursued both and argued their superiority to each other. Freebairn (2014) and Garnaut (2014) summarise the theory and policy for- and against- market pricing or subsidies as policy tools for achieving GHG mitigation. Freebairn (2014, p.241) notes *'the price strategy will have a larger effective base, and lower transaction costs which, together, lead to lower costs per unit GHG reduction'*. While economic theory states that a market will deliver a lowest cost option, the interaction between Australia's economy and a global 'carbon market' as well as the interplay between electricity and gas markets with GHG pricing complicates the situation for policy makers. It has been said that 'perfect is the enemy of the good' and Australian climate policy should be considered accordingly.

This article provides options for policy direction depending upon the overarching objective to be pursued. Australia is a small overall emitter and therefore extremely likely to be a 'price taker' in an international emissions trading environment. If the objective of policy is to structurally decarbonise the Australian economy, GHG pricing may not result in GHG mitigation in Australia – a point noted in Adams et al (2014). It may also do nothing to address the risks to Australian energy exports in a '450 ppm world' where significant efforts are being made to develop substitutes for coal and gas. Furthermore, the incentive to substitute existing high emitting but 'sunk' capital cost facilities with new low emissions investments requires a relatively high carbon price in a 'cap and trade' framework. Such a high price would be transmitted through the economy and may result in higher economic distortions than necessary by comparison to alternative policies. Communication of policy effectively should be a key priority if governments are to avoid the erratic outcomes achieved to date in Australian climate change policy⁹.

The electricity industry is Australia's highest emitting sector. It comprises around one-third of Australian GHG emissions. In North America, policy-makers have recognised that the sector is

⁹ Recent research has provided some insights into the communication and discussion of these issues. See <u>http://theconversation.com/overcoming-the-social-barriers-to-climate-consensus-36889</u>, Accessed online on 15 February 2015.

comprised of a relatively small number of directly-emitting facilities and embraced regulation as the means by which to reduce GHG emissions. In Australia, the vast majority of electricity GHG emissions are produced by less than 30 large coal-fired power stations. In the absence of any bipartisan agreement on whether to introduce an economy-wide GHG price or utilise a regulatory approach, mitigation in the electricity sector could be relatively easily addressed through amendments to the existing LRET to include zero and ultra-low emission projects; new standards for power stations (USA); and regulations for forced incumbent plant retirement (Canada). This article does not support such measures without qualification – economic modelling would be required to determine the impact of any policy strategy. However, such policy would address a glaring omission: strategic consideration of Australia's role as an energy exporter, through the inclusion of CCS and other ultra-low emission technologies within Australia's policy framework.

Ultimately, what is most important is that sensible policy be well-telegraphed to investors and the capital markets more generally, and amended only if demonstrably unsuitable due to changed circumstances. Australia cannot afford to continue to oscillate frequently and unpredictably on its climate change policy. Nelson et al (2010), Nelson et al (2011), Simshauser and Nelson (2012) and Nelson et al (2014) have all outlined material costs associated with ongoing policy uncertainty. Such uncertainty manifests in higher capital market premiums, suboptimal investment decisions, suboptimal retirement behaviour and ultimately, higher energy costs for consumers.

6. References

Adams, P., Parmenter, B. and Verikios, G. (2014), 'An Emissions Trading Scheme for Australia: National and Regional Impacts', *Economic Record*, Vol. 90, No. 290, pp. 316–344.

Australian Broadcasting Corporation: ABC (2014), *China and US agree on ambitious greenhouse gas emissions targets*, Accessed online at <u>http://www.abc.net.au/news/2014-11-12/china-and-us-agree-on-ambitous-gas-emissions-targets/5886200</u> on 12 January 2015.

Australian Broadcasting Corporation: ABC (2007), *PM announces national clean energy target*, Accessed online at <u>http://www.abc.net.au/news/2007-09-23/pm-announces-national-clean-energy-target/677918</u> on 12 January 2015.

Australian Bureau of Statistics: ABS. (2014), *International Trade in Goods and Services, Australia, Nov 2014,* Accessed online at <u>http://www.abs.gov.au/AUSSTATS/abs@.nsf/DetailsPage/5368.0Nov%202014?OpenDocument</u> on 12 January 2015.

BP. (2014), BP World Statistical Energy Review, BP Publication, London.

Bureau of Resource and Energy Economics: BREE. (2012a), *Energy in Australia 2012*, BREE Publication, Canberra.

Bureau of Resource and Energy Economics: BREE. (2012b), *Australian Energy Technology Assessment*, BREE Publication, Canberra.

Department of Environment. (2014), *Quarterly Update of Australia's National Greenhouse Gas Inventory: June 2014*, Department of Environment Publication, Canberra.

Environment Protection Agency: EPA. (2014), *Global Greenhouse Gas Emissions*, Accessed online at <u>http://www.epa.gov/climatechange/ghgemissions/global.html</u> on 12 January 2015.

European Commission. (2013), *Trends in Global GHG Emissions*, European Commission Joint Research Centre, The Hague.

European Union: EU. (2014), *Climate Action*, Accessed online at <u>http://ec.europa.eu/clima/policies/lowcarbon/ccs/index_en.htm</u> on 12 January 2015.

Fleischman, L., Cleetus, R., Deyette, J., Clemmer, S. and Frenkel, S. (2014), 'Ripe for Retirement: An Economic Analysis of the U.S. Coal Fleet', *The Electricity Journal*, Vol. 26, No. 10, pp. 51–63.

Freebairn, J. (2014), 'Carbon Price versus Subsidies to Reduce Greenhouse Gas Emissions', *Economic Papers*, Vol. 33, No. 3, pp. 233–242.

Garnaut, R. (2014), 'Resolving Energy Policy Dilemmas in an Age of Carbon Constraints', *The Australian Economic Review*, Vol. 47, No. 4, pp. 492–508.

Global CCS Institute. (2014), *The Global Status of CCS: 2014*, Global CCS Institute Publication, Melbourne.

Grafton, Q. and Lambie, R. (2014), 'Australia's Liquefied Natural Gas Sector: Past Developments, Current Challenges and Ways Forward', *The Australian Economic Review*, Vol. 47, No. 4, pp. 509–22.

Intergovernmental Panel on Climate Change: IPCC. (2014), *Climate Change 2014 Synthesis Report of the Fifth Assessment: Summary for Policymakers*, IPCC Publication.

International Energy Agency: IEA. (2014), IEA World Energy Outlook, IEA Publication, Paris.

Jotzo. F. and Loschel, A. (2014), 'Emissions trading in China: Emerging experiences and International lessons', *Energy Policy*, Vol. 75, pp. 3-8.

Mettler-LaFeir, D. and Paul, T. (2014), 'New EPA Carbon Rules Change Outlook for Future Mix of Fuels', *The Electricity Journal*, Vol. 27, No. 6, pp. 17-25.

Nelson, T., Reid, C. and McNeill, J. (2014), "Energy-only markets and renewable energy targets – complementary policy or policy collision?", *AGL Applied Economic and Policy Research Working Paper*, No. 43.

Nelson, T., Orton, F. and Kelley, S. (2012), "A literature review of economic studies on carbon pricing and Australian wholesale electricity markets", *Energy Policy*, Vol. 49, pp. 217-224.

Nelson, T., Simshauser, P., Orton, F. and Kelley, S. (2012), "Delayed carbon policy certainty and electricity prices in Australia: A concise summary of subsequent research", *Economic Papers*, Vol. 31, No.1, pp.132-135.

Nelson, T., Kelley, S., Orton, F. and Simshauser, P. (2010), "Delayed carbon policy certainty and electricity prices in Australia", *Economic Papers*, Vol. 29, No. 4, pp. 446-465.

Renewable Energy Policy Network for the 21st Century: REN 21. (2014), *Renewables 2014: Global Status Report*, REN21 Publication, Paris.

Saddler, H. (2013), 'Power Down: Why is electricity consumption decreasing', *Australia Institute Paper*, No. 14.

Simshauser, P. (2014) 'From first place to last: Australia's policy-induced energy market death spiral', *The Australian Economic Review*, Vol. 47, No. 4, pp. 540–62.

Simshauser, P. and Nelson, T. (2015a), "The East Coast Gas Supply Cliff", *Economic Analysis & Policy*, Vol. 45, No. 1, pp. 69–88.

Simshauser, P. and Nelson, T. (2015b), "Australia's Coal Seam Gas Boom and the LNG Entry Result", *Australian Journal of Agriculture and Resource Economics*, Article in-press.

Simshauser, P., and Ariyaratnam, J. (2014), 'What is Normal Profit for power generation?', *Journal of Financial Economic Policy*, Vol. 6, No. 2.

Sioshansi, F. (2014), *EEnergy Informer: The International Energy Newsletter*, Vol.24, No.11, November.

The Climate Institute: TCI. (2014), *Australia's Post-2020 Emission Challenge: Our role in the international cycle of growing ambition*, The Climate Institute Publication, Sydney.

7. Declaration by the author

The author of this paper is employed by AGL Energy Ltd. While the working paper represents the views of the author, the research was undertaken to inform AGL Energy's public position in relation to electricity market development and reform.

Earlier drafts of the paper were reviewed by the AGL Applied Economic and Policy Research Council and comments made by Council members were gratefully received by the author. The role of the Council is not to endorse working papers but provide constructive review. All opinions, statements, errors and omissions are those of the author and should not in any way be attributed to the Council and its members. Members of the Council are Elizabeth Nosworthy, the Hon. Patrick Conlon, Prof. Christine Smith, Dr Judith McNeill, Prof. Stephen Gray, Keith Orchison, Tony Brinker and Carlo Botto.